

IP Performance Assessment

Tag der gewerblichen Schutzrechte 2018



Dr. Cornelia Peuser

Consultant

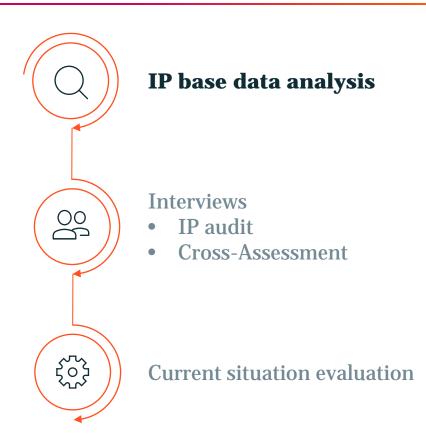
Dennemeyer Consulting GmbH

consulting@dennemeyer.com

First, we analyze the client's IP base data to derive fact-based insights



Focus on aspects that underpin audit findings or complement the client's existing IP analysis



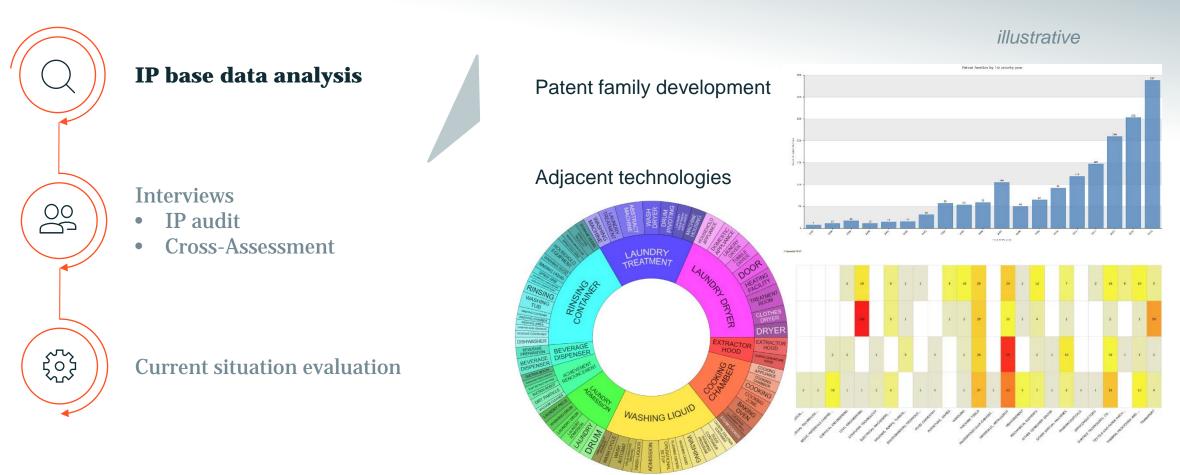
- IP base data, i.e.
 - List of IP assets
 - Strategic objectives
 - Organization chart
 - Tasks and roles
- Provide access to information
- Understand and analyze
- Fact-based overview, i.e.
 - IP portfolio
 - Filing dynamics
 - Technology concepts



From a public available data view we interpret the client's portfolio and filing behavior



IP base data analysis can be adjusted to specific questions if needed

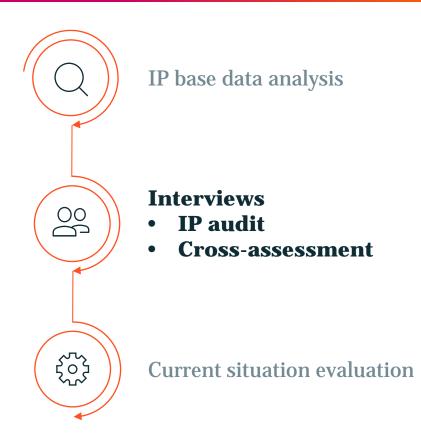


Sources, Questel Orbit Intelligence, Dennemeyer

Second, we conduct interviews to capture insights both from IP and other functions




Questionnaire-based, structured interviews enable to compare scores later



- Dennemeyer's IP performance assessment tool
 - Questionnaires
 - Assessment logic
- Schedule and participate in interviews

In-depth interview with member(s) of the IP function (approx. 2), 85 questions, approx. 3 hours. Interviews with selected other functions, i.e. R&D, marketing, approx. 1 hour (approx. 5-6 interviews)

- Prepare, conduct and document interviews
- IP function scores
 - Directed on current status
 - Focus on the IP function, not on individuals





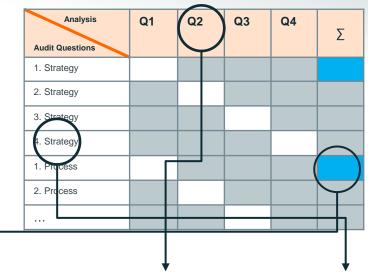
The approach enables a 360° view on the IP performance (1/2)

The IP audit shows how the IP department ...

IP audit In-depth interviews: 85 questions answered by members of the IP function

- The questions are clustered in 6 main sections
 - IP lifecycle management
 - IP management support
 - Cooperation with other functions
 - IP talent management
 - IP planning & controlling
 - IP organization
- Every question has 4 parts
 - Q1 main question
 - Q2 documentation
 - Q3 update
 - Q4 communication and alignment

- The questions are classified by IP management topics
 - Strategy
 - Organization
 - Process
 - Resources
- Depending on your answers, we enter values
 - 0 inexistent
 - 1 bad
 - 2 medium
 - 3 good



1st dimension: The sum of Q1-Q4 provides a score for the question, which is aggregated into a rank for the section

2nd dimension: Allows to analyze the implementation level, e.g. the score for all Q3 provides an insight into documentation behavior 3rd dimension: The assessment in the IP management topic reveals the performance i.e. in IP related strategies



The approach enables a 360° view on the IP performance (2/2)

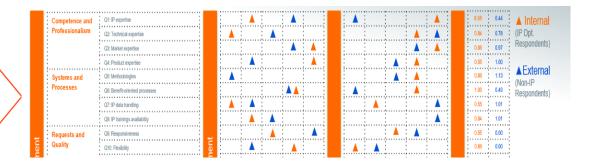
... and other departments view the IP department

Cross-Assessment 25 questions answered by members of the IP department and other selected departments

illustrative

- The questions are clustered in 5 categories
 - Competence and professionalism
 - Systems and processes
 - Requests / quality
 - Communication
 - Perception

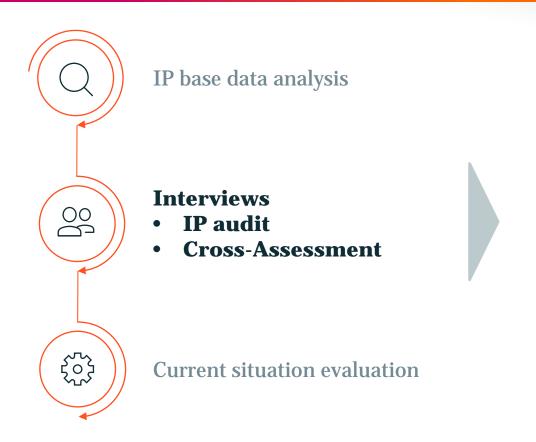
- For each question we ask for two ranks
 - Degree of agreement with the statement
 - Relevance of criteria
- You can choose values
 - Completely disagree / no relevance
 - Disagree / less relevance
 - Neither agree nor disagree / medium relevance
 - + Somehow agree / relevant
 - ++ Fully agree / high relevance



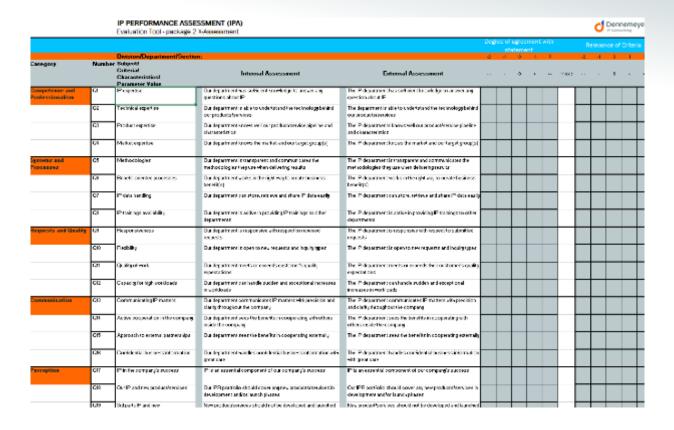


We aggregate and consolidate all answers into IP function's scores

Openness and honesty generate realistic benefit from the scoring exercise



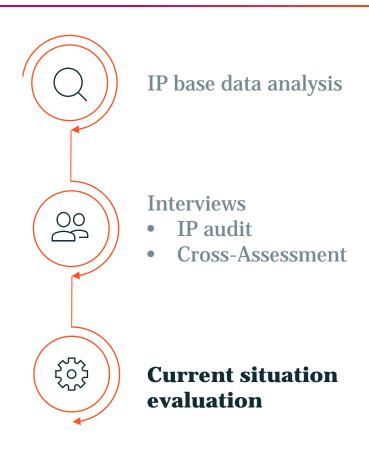
illustrative





Third, we determine the status quo and derive improvement

Our project results comprise a benchmark comparison, a classification and potential improvement areas







The results are reported in a final presentation

Illustrations help to transport the main messages





Thanks for your Attention!

Let's discuss further.

